### 911 Surcharge Increase Initiative

#### **Current Situation**

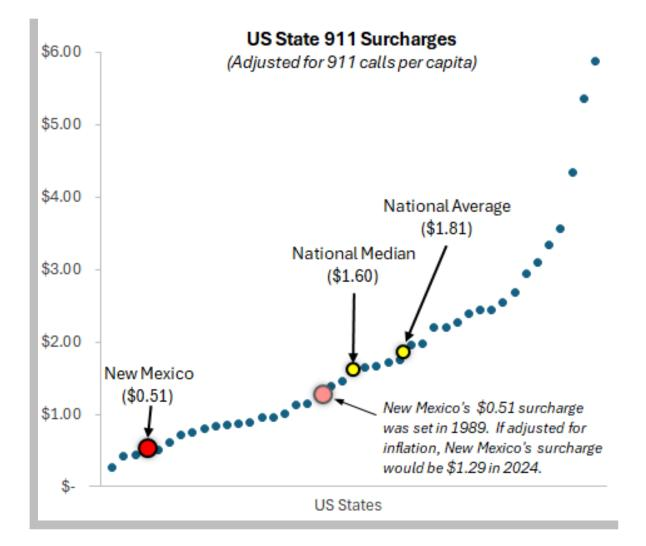
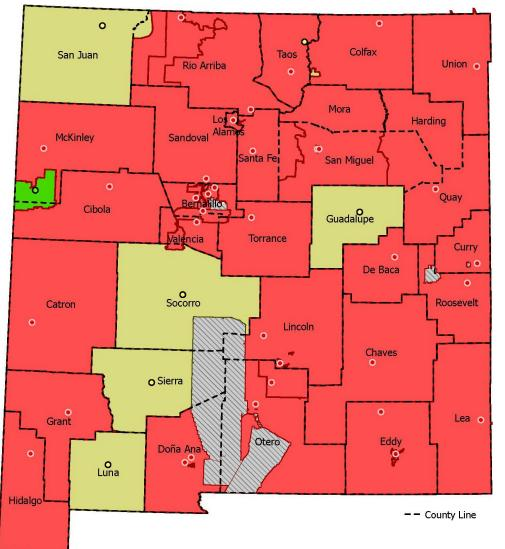


Figure 1. US state 911 surcharge rates and related metrics from 2024 911 FCC report

Figure 2. FY 2024 PSAP Staffing Rates



# FY24 Staffing Rates

# **911 Center Service Areas**

Fully staffed for 12 months
\*Fully staffed for <12 months</li>
\*Never fully staffed
Military Area

## 911 Center Locations

- Fully staffed for 12 months
- \*Fully staffed for <12 months
- \*Never fully staffed

\*911 Directors attribute difficulty in retaining staff to low wages.

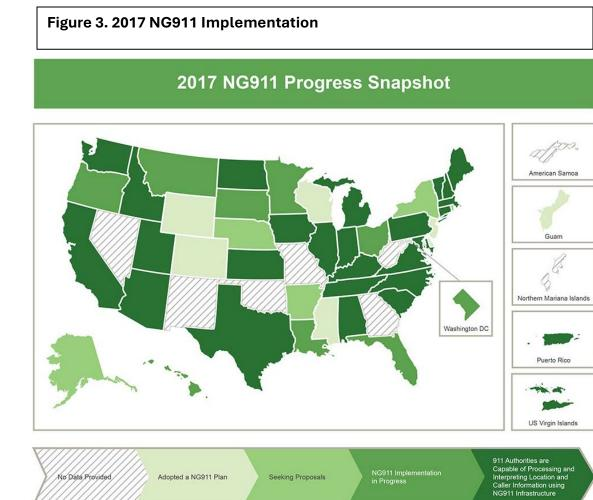


Table 1. Approved uses of collected 911 fees (US versus New Mexico)

Expense Type	Percentage of US States where Approved	Approved in New Mexico?
NextGen 911 & Cybersecurity	90%	Yes
Call Equipment (CHE)	96%	Yes
Dispatch Equipment (CAD)	84%	No
CAD-CHE Integration	82%	No
PSAP-PSAP Interoperability	69%	No
PSAP Facility	59%	No
PSAP Personnel Wages	67%	No
PSAP Personnel Training	90%	Yes
PSAP Administration	88%	No
Travel	86%	Yes