



## **Background**

- The oil and gas industry continues to be the largest component of the New Mexico economy. As a share of GDP, the industry is larger than the largest industry in most states.
- There has been significant disruption within the industry – including an unprecedented period earlier this year when prices on the WTI crude oil futures market went negative.
- Multiple studies suggest that the oil and gas industry is unlikely to recover its level of output in the foreseeable future.
- Reliance on the energy industry in general carries significant risk for states:

- one analysis identified New Mexico as among the most volatile state tax structures.
- The current structure has not kept pace with overall economic growth. An analysis by the Pew Charitable Trusts found that New Mexico was one of six states that had not recovered its tax revenue since the Great Recession.
- The current pandemic-driven recession is creating significant pressure on state government budgets, including for New Mexico, and revenue adequacy is a major concern around the U.S.



## The PFM Group Study

- PFM is a national leader in providing independent financial advice to state and local governments.
- PFM has undertaken numerous studies related to tax and revenue structures, revenue estimates and tax collection practices, including for the States of Delaware, Hawaii, Kansas, Oklahoma and Pennsylvania.
- The project team was led by Randall Bauer, who leads the PFM Group Consulting's state government practice.
- The project team also included Dr. Kelly O'Donnell, who provided valuable technical assistance.

- The study included review of hundreds of New Mexico-specific documents and information as well as past Governor's budget recommendations and enacted budgets and changes to state taxes.
- The project team also conducted interviews with New Mexico tax subject matter experts and policymakers.
- The project team also benchmarked New Mexico with peer states and conducted best practices research.
- PFM was retained by the Rockefeller Family Fund to identify ways to stabilize and diversify New Mexico's tax and revenue structure.



## **New Mexico Tax Policy 'Guiding Principles'**

- The study examines New Mexico's tax structure through the lens of tax policy principles articulated by the New Mexico Legislative Finance Committee in 2009.
   These principles are:
  - Adequacy the tax or tax system generates enough revenue to pay for public services without continuous changes;
  - **Efficiency** the tax or tax system minimizes economic distortion and avoids excessive reliance on any single tax;
  - Equity the tax or tax system fairly distributes the tax burden among all taxpayers;
  - Simplicity taxes are simple to understand and collect;
  - Accountability/Transparency tax collection/administration is easy to monitor and evaluate and subject to periodic review.
- These principles align with generally accepted best practices in state tax policy.



## **New Mexico Economic and Demographic Features**

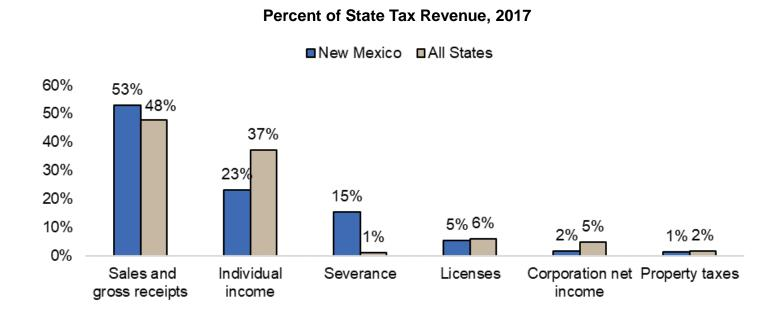
- There has been little change in New Mexico's population in recent years. In fact, its growth is the lowest among the examined peer states, and the lowest among its surrounding states.
- New Mexico has a lot of federal land as a share of all land in the state – ranking 10<sup>th</sup> among all states at 32%.
- The largest contributor to state GDP is government and government enterprises.
   Among other sectors, the largest concentration is its oil and gas industry.
- Employment within the mining sector is far smaller than GDP – it represents over 10% of GDP but only 3% of direct employment.

- Private employment growth in New Mexico trails the US and most of the peer states.
- New Mexico's percentage of population with a college/university bachelors degree is among the lowest in the nation (15%). It does rank much higher (16<sup>th</sup>) for those with an advanced degree.
- In comparison to the US and its peer states, New Mexico is a relatively lowincome state, based on either median household income or personal income.
- New Mexico's poverty rate is higher than its peer states or the U.S. average.



## **State Tax Structure Comparisons**

- As with most states, New Mexico relies on a state tax structure focused on broadbased taxes on income and consumption.
- New Mexico relies more on its consumption tax and less on its income tax:

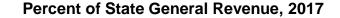


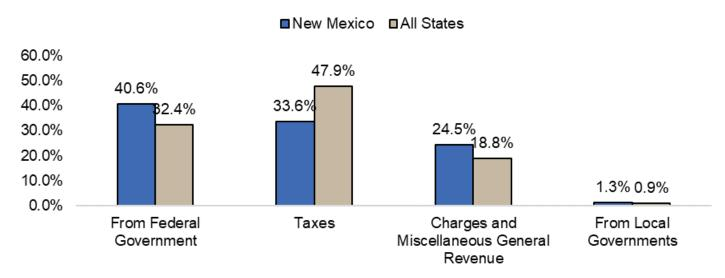
 New Mexico's share of severance tax revenue is similar to other energy producing states and much larger than the average of all states.



## **Federal Revenue Impacts on State Comparisons**

 New Mexico benefits from significant federal revenue generated by federal facilities and rents and charges associated with federal lands in New Mexico.





 New Mexico's below average household and personal income also generates greater federal share of program revenue, particularly related to the Medical Assistance (Medicaid) program.



## **Gross Receipts Tax – SWOT Analysis**

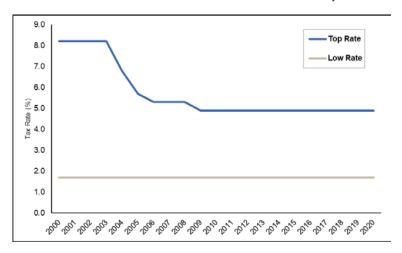
- As with many types of tax, there is considerable friction among tax policy principles and the GRT.
- Extremely broad base captures activity that traditional sales taxes struggle to include in its base (positive for adequacy; some evidence services are used more by higher income households, positive for equity).
- The broad base is subject to above average combined state and local rates (negative for efficiency).
- There is a significant amount of taxing intermediate business inputs, leading to more tax pyramiding than most general sales taxes (negative for efficiency and transparency, positive for adequacy).
- Tax on business gross receipts can tax activity (such as contractors for the federal government) that would not be subject to a general sales tax (positive for adequacy).
- The GRT is regressive lower income households expend a far greater percentage of their income on taxable consumption than higher income households (negative for equity).



## **Personal Income Tax – SWOT Analysis**

 The recent history of the Personal Income Tax (PIT) has been one of compressing its tax brackets – although a new top bracket will be in effect for 2021 (negative for adequacy).

#### **New Mexico Personal Income Tax Rates, 2000-2020**



- New Mexico has refundable credits for New Mexicans at lower income levels that ameliorate some of the negative effects of the GRT (positive for equity)
- New Mexico provides various exemptions and incentives that primarily benefit higher income taxpayers, such as capital gains exemptions and business incentives (negative for adequacy, equity and efficiency).



### Other Tax Issues of Interest

- As with all states, New Mexico has a variety of other taxes and charges, most notably for mineral extraction and excise taxes on motor fuel, tobacco products, alcohol, etc.
- Given that the focus has been on ways to diversify the current revenue mix, the project team did not make recommendations to changes in extraction taxes.
- There are excise taxes where New Mexico is significantly below the national average, for example on motor fuel.
- The growth area for states in excise taxes has been on medical and recreational marijuana, and this growth is expected to continue.
- While primarily a local tax, it is notable that New Mexico's property tax collections are well below the national average, and this impacts on shared state-local issues like funding for K-12 education.
- Corporate income taxes (CIT) have declined in importance in all states and New Mexico is at the low end of state shares from this revenue source. The shift to mandatory combined reporting for the CIT may lead to some increase in collections in future years.



## **Key Findings**

- New Mexico tax and revenue collections are cyclically aligned with oil and gas industry prices. This is the case for both the GRT and the PIT.
- There are legitimate concerns that the energy industry's recent weak performance is a chronic (rather than acute) condition.
- Revenue volatility and energy concentration are linked. A Pew study on state revenue volatility had Alaska, North Dakota, Wyoming and New Mexico among the six states with the most volatility.
- Even during periods of general economic growth, the New Mexico tax structure has not created the 'bounce back' experienced in other states.

- There is little evidence that the PIT rate compression has changed economic outcomes. There has been no positive change in New Mexico's standing amongst the states on measures of the economy, population growth or in-migration, and tax policy studies in other states also provide no tangible evidence of positive change.
- The relatively low reliance on property taxes increases the reliance on the GRT, which exacerbates its weaknesses.
- The current recession is most impacting low wage industries, and this will tend to increase income inequality. There is significant concern that a "K-shaped recovery' will be even more harmful than a typical recession for low-income individuals and families.



## **Key Recommendations**

- Reinstitute a PIT rate structure with a higher marginal tax rate(s) at higher income levels. While the trend in the early 2000s was to reduce top rates, more states are revisiting and increasing the top rates. This aligns with research that suggests 'millionaire flight' is more myth than reality.
- deduction. Wealth and income inequality is a major concern, both in today's economy and during the growth period after the Great Recession. This benefit almost entirely goes to higher income individuals. Given the favorable federal tax treatment of capital gains, changes at the state level should not materially impact economic efficiency considerations.
- Re-institute an Estate Tax. An estate tax is one of the few wealth taxes in general use. Most states with this tax provide an exemption (between \$1 and \$6 million) and a progressive rate structure (generally a top rate of 16%). An estate tax is a reasonable way to deal with the fact that, because of a 'stepped up basis' many inherited assets escape capital gains taxes.
- Restructure the GRT food exemption to be a refundable PIT credit. While most states provide these types of exemptions from sales tax, some (including Hawaii and Idaho) tax food and provide refundable income tax credits. Most of the benefit from the food exemption goes to higher income individuals who are buying filet mignon and lobster rather than hamburger and tuna fish.



## **Key Recommendations**

- Increase the motor vehicle fuel rate. Among the major existing excise taxes, this one ranks near the bottom of all states (6<sup>th</sup> lowest). Motor fuel tax receipts are already eroding because of improved vehicle fuel efficiency and an increase in vehicles that do not require motor fuel.
- recreational marijuana. There has been a steady increase in the number of states legalizing recreational marijuana. While this is not only a tax policy consideration, in several states that have passed it, its revenue potential has been a key selling point. The likely tax structure needs careful consideration, and there is ample evidence from other states, including mature systems like Colorado and Washington, for guidance.
- Undertake a regular and rigorous process for evaluating business tax incentives. A detailed review in 2017 by the Pew Charitable Trust of the 50 states' efforts around evaluation of business incentives identified New Mexico as a 'trailing state.' Given the significant foregone revenue associated with PIT, CIT and GRT business tax exemptions, the State should institute a regular process for third party evaluations.
- Broaden efforts to diversify the economy and target key industries.

  While not solely an issue of changes to the tax structure, revenue diversification also requires a non-tax policy focus on key industries through targeted job training, focus at state universities on agglomeration economies and industry clusters.



## **New Mexico Tax Policy 'Final Thoughts'**

- There are aspects of the State's tax structure that make a lot of sense based on New Mexico's key features. The GRT, for example, allows taxing some important economic activity in the state that otherwise would not with a typical state sales tax structure.
- The project team sought to identify 'real world' opportunities rather than those that would be revolutionary changes (such as eliminating the GRT and creating a VAT).
- There are immediate opportunities, particularly around the PIT structure and the GRT exemption for food coupled with an increase in PIT refundable credits.
- There are also 'intermediate opportunities,' such as identifying a tax structure for recreational marijuana that should be considered. Some states have taken far too long getting these structures in place once the legalization decision was made.
- The longer-range considerations primarily relate to non-tax changes to the State economy. These should not be overlooked, as they have perhaps the greatest potential to 'change the shape' of the state tax structure and there are good examples of other states who have accomplished this.



## **Important Disclosure Information**

#### **ABOUT PFM**

PFM is the marketing name for a group of affiliated companies providing a range of services. All services are provided through separate agreements with each company. This material is for general information purposes only and is not intended to provide specific advice or a specific recommendation.

Financial advisory services are provided by PFM Financial Advisors LLC and Public Financial Management, Inc. Both are registered municipal advisors with the Securities and Exchange Commission (SEC) and the Municipal Securities Rulemaking Board (MSRB) under the Dodd-Frank Act of 2010. Investment advisory services are provided by PFM Asset Management LLC which is registered with the SEC under the Investment Advisers Act of 1940. Swap advisory services are provided by PFM Swap Advisors LLC which is registered as a municipal advisor with both the MSRB and SEC under the Dodd-Frank Act of 2010, and as a commodity trading advisor with the Commodity Futures Trading Commission. Additional applicable regulatory information is available upon request.

Consulting services are provided through PFM Group Consulting LLC. Institutional purchasing card services are provided through PFM Financial Services LLC. PFM's financial modelling platform for strategic forecasting is provided through PFM Solutions LLC.

For more information regarding PFM's services or entities, please visit www.pfm.com.

Special disclaimer regarding the research and forecasts included in today's presentation: This research and any forecasts are based on current public information as of November 30, 2020 that we consider reliable, but we do not represent it is accurate or complete, and it should not be relied on as such. The information, opinions, estimates and forecasts contained herein are also as of the date hereof and are subject to change without prior notification.

# **Thank You!**

