

Children, Youth & Families Department

STATE OF NEW MEXICO

LegisSTAT

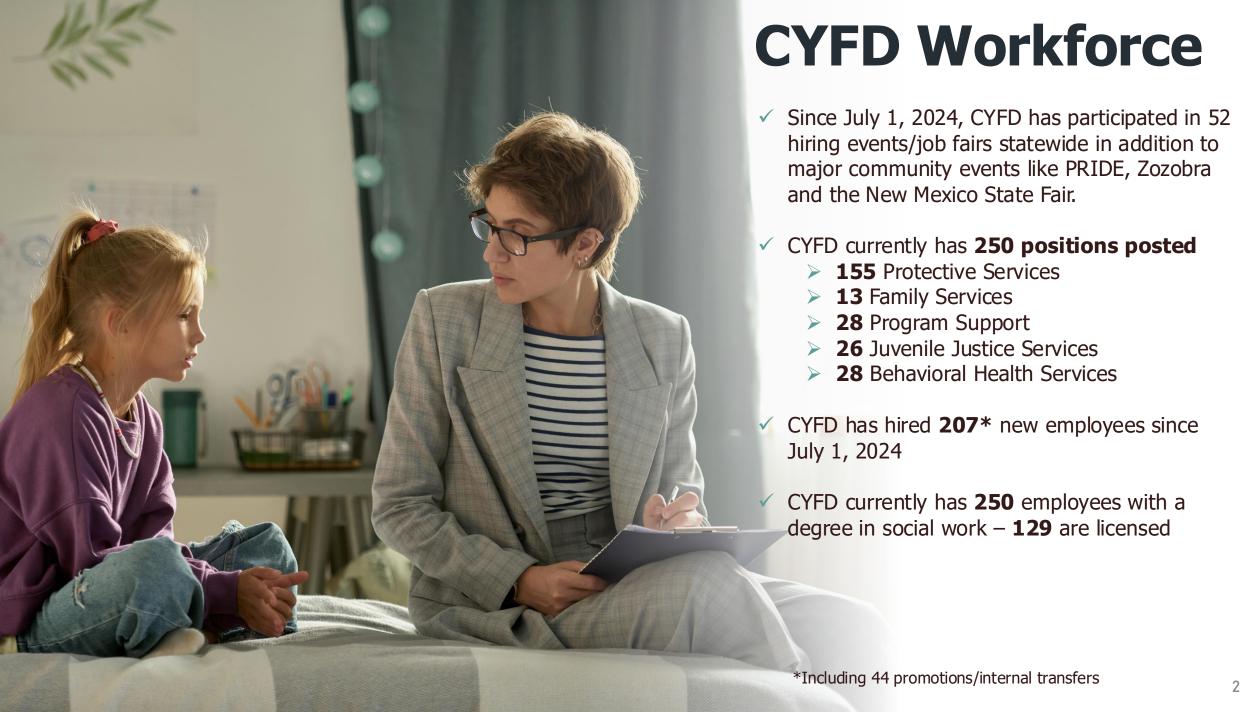
Legislative Finance Committee

Teresa Casados

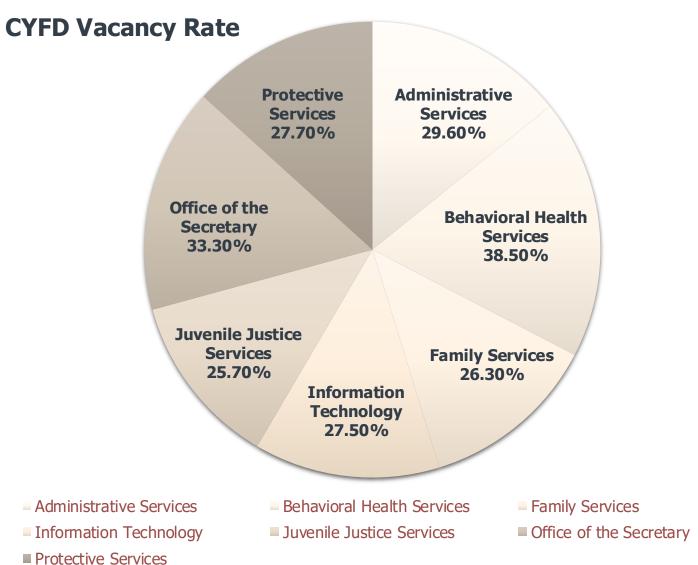
Cabinet Secretary

December 10, 2024






Building our Workforce



December 2024

CYFD Division - Wide	Total FTE	Vacant Positions
Office of the Secretary	81	27
Administrative Services	54	16
Juvenile Justice	699.5	180
Family Services	167	44
Protective Services	1,101.5	305
Behavioral Health Services	135	52
Information Technology	51	14
Statewide Vacancy Total	2,289	638



Resource/Foster Parent Recruitment & Retention



Resource/Foster Parent Recruitment



2,105Total Kids in Care

1,085
Total Resource/
Foster Homes



124
New Licensed NonRelative Foster Homes
since January 2024

New Licensed Relative Resource/Foster Homes since January 2024



60

Non-Relative Home Studies in Progress

103

Relative Home Studies in Progress



1,151
Non-Relative Beds

1,077
Relative / Kinship Beds



250+
Events Annually
Including major
community events,
recruitment specific
events, fairs, meet &
greets and informational
meetings.



The Foster Care + program addresses the gap in placements for children with higher treatment needs by providing specialized training and support to General Foster Care and Relative/Kinship Resource Homes, ensuring every child receives the care they deserve.

Program Benefits

- Individualized Clinical Treatment Plans
- Increased Team Meetings
- Increased In-Home Visits
- Therapeutic Services
- 24-Hour Crisis Intervention
- Supplemental Foster Care Rate
- Evidence-based Specialized Training






CYFD Prevention

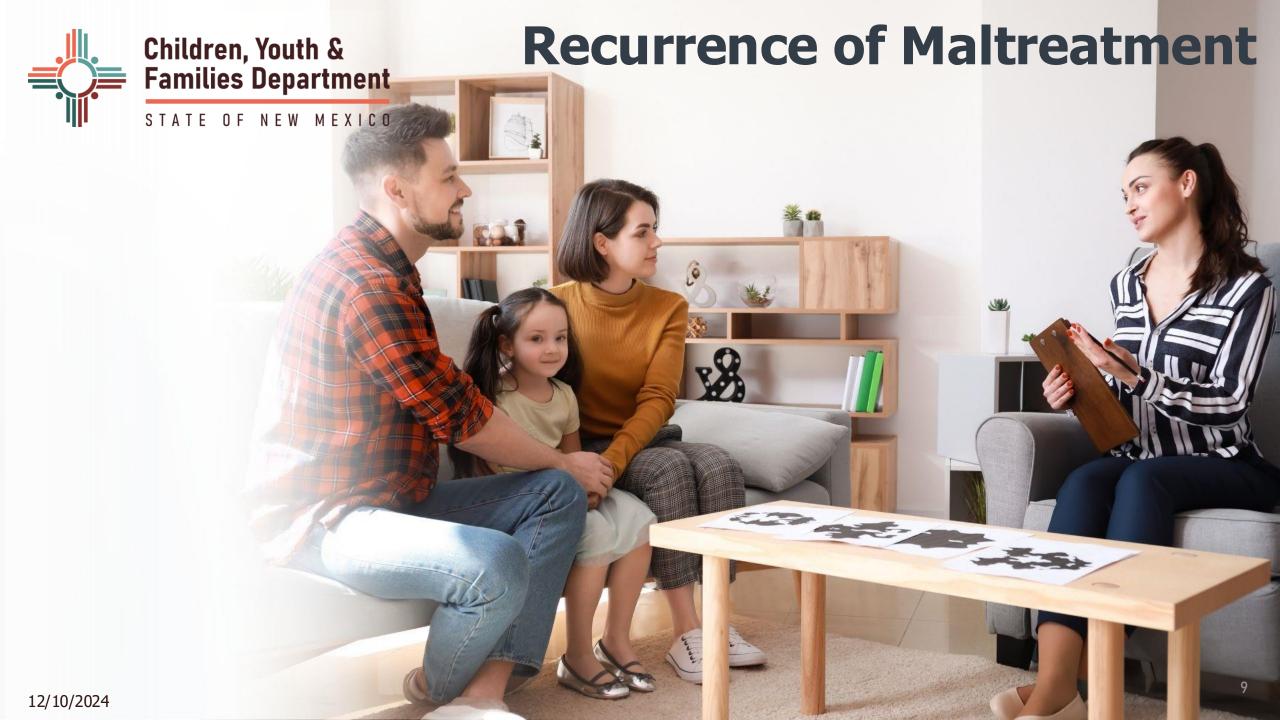
CYFD Prevention Programs

- Community Based Prevention, Intervention & Reunification
- Family Outreach-Multi-Level Response
- In-Home Services
- Keeping Families Together
- Family Resource Centers
- CARA Program
- Safe Sleep Initiative

 Safe Sleep Initiative - Purchased 1870 cribettes for distribution to families in need of safe sleep environment for their infant.

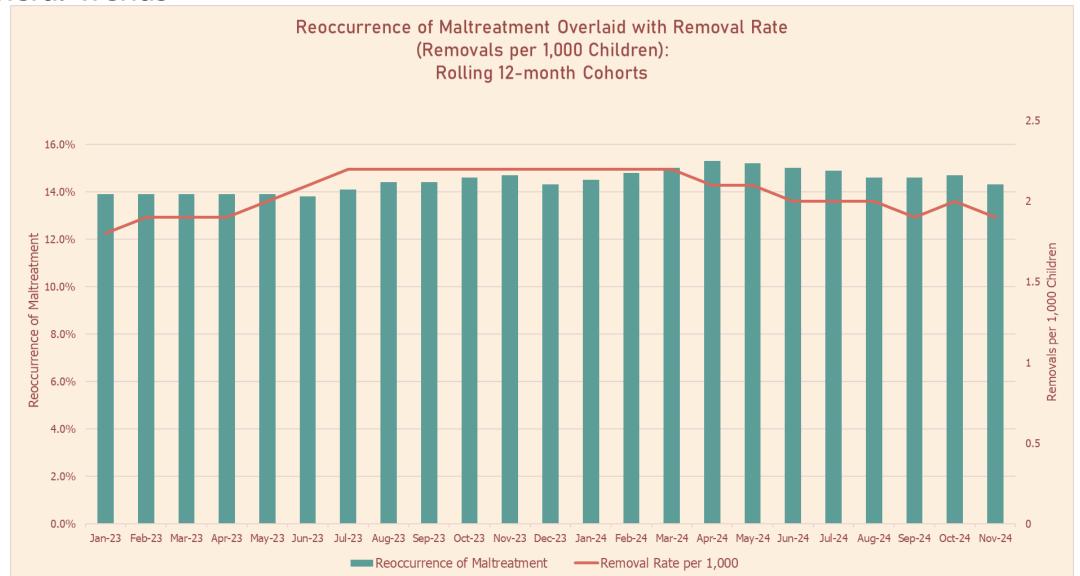
Total Served: 1654





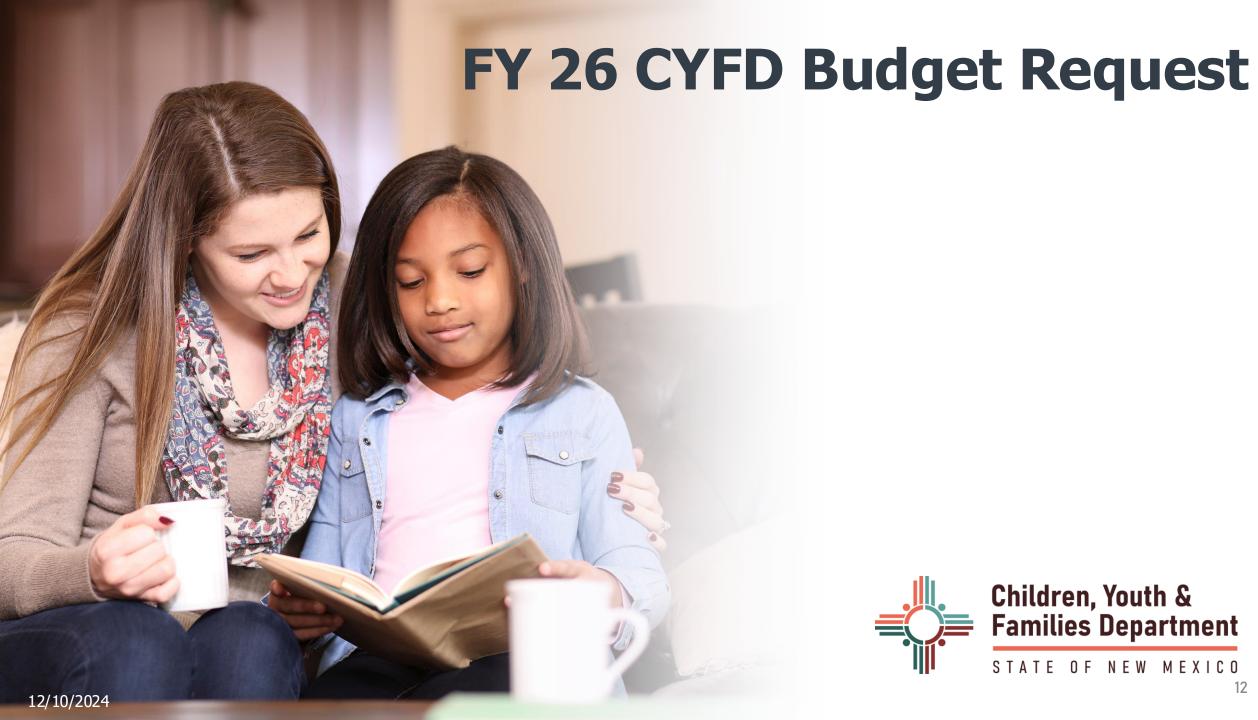
Recurrence of Maltreatment

General Trends



County Area	Reccurrence of Maltreatment (Rolling 12 Months Ending September 30, 2023)	Reccurrence of Maltreatment (Rolling 12 Months Ending September 30, 2024)	% Change Improvement
Sierra	9.1%	0.0%	9.1%
Curry	16.1%	8.0%	8.1%
Cibola	18.2%	10.4%	7.8%
Valencia	18.0%	10.8%	7.2%
Grant/Catron	13.5%	8.7%	4.8%
Eddy	12.9%	9.8%	3.1%
Chaves	18.5%	15.8%	2.7%
Dona Ana	16.1%	13.7%	2.4%
Sandoval	13.4%	11.1%	2.3%
McKinley	14.3%	12.5%	1.8%
Lincoln	1.6%	0.0%	1.6%
Otero	10.5%	9.1%	1.4%
San Juan	12.9%	11.9%	1.0%
San Miguel/Guadalupe/Mora	12.7%	12.8%	-0.1%
Luna/Hidalgo	5.7%	6.8%	-1.1%
Bernalillo	15.9%	18.2%	-2.3%
Socorro	12.5%	15.2%	-2.7%
Santa Fe	11.7%	14.6%	-2.9%
Roosevelt	4.3%	7.5%	-3.2%
Quay/DeBaca/Harding	7.1%	11.3%	-4.2%
Colfax/Union	10.0%	14.9%	-4.9%
Rio Arriba/Los Alamos	12.5%	17.5%	-5.0%
Lea	12.8%	17.9%	-5.1%
Taos	12.3%	17.6%	-5.3%
Torrance	10.2%	25.5%	-15.3%

Recurrence of Maltreatment County Trends





FY26 Budget Request



P576 – Program Support

P577 – Juvenile Justice

P578 – Protective Services

P800 – Behavioral Health

P581 – Family Services

\$23.M

\$81.8M

\$209.7M

\$64.5M

\$33.5M

Total

\$412.7M

The request includes an additional P-Code for the Family Services Division. The new program will assist the agency in tracking prevention and intervention spending focusing on supporting:

FY26 Budget Request



The request reflects a 6.1% overall increase including an additional \$37.8 million of General Fund which includes funding for:

- 101 positions to meet the Kevin S. settlement caseload standards
- Facilities to reduce office stays
- CYFD Training Academy
- Cultural activities for children in care
- General Fund swap to replace \$13.0 Million of Federal funds in the Protective Services program
- Increase to GSD and DoIT rates

14

