Legislative Finance Committee June 20, 2019 Hobbs Municipal Schools

Board Member Terry O'Brain Superintendent TJ Parks

- 1. How is the district is addressing the needs of at-risk students (e.g. prekindergarten, K-5 plus, extended time, etc.)
 - HMS added 19 FTE for 2019-20. Those positions include:
 - psychologist
 - 2 social workers
 - pre-K classroom
 - extended Elementary summer school to full day
 - Summer Reading Program MyOn gives all HMS access to 20 online books of their choice to read.
 - Literacy Coaches (former Reads to Lead)
 - Director of Safety Security
 - Counselor
 - Freshmen School concurrent credit recovery
 - Capturing Kid's Hearts/ Kagan (Professional Development)
- 2. Trends in personnel (e.g. how salaries were implemented, competitiveness with neighboring districts and Texas)
 - o HMS gave an 11.14% raise for certified staff. HMS has given 16% raise over the past two fiscal years. The salary ranges are gradually more competitive with our Texas neighbors, but they recently approved a \$5,000 raise for all teachers in Texas. HMS was recognized by Think NM as having the highest percentage of the budget going to the classroom in 2018-19.
- 3. Initiatives at the district or school level that show promise of improving student outcomes (e.g. academic, social-emotional, health, etc.)
 - Instructional focused coaching (fundamentally change how teaching occurs)
 - Instructional Framework (comprised of required daily essential components that are scaffold over 10 days for Literacy instruction)
 - 3 Non-Negotiables based on Hattie's work:
 - Collaborative conversations
 - Story Arcs
 - Anchor Charts
- 4. Fiscal concerns relating to operational or capital needs
 - Due to increasing enrollment over the past 9 years (2200 students), HMS is reaching Bonding capacity and will be unable to build adequate campuses for growing needs.
 - HMS is currently enlisting a community (public/private partnership) to meet the capital needs at HHS.

- JF Maddox Foundation
- City of Hobbs
- New Mexico Junior College (non-financial contributor)
- Lea County
- Permian Strategic Partnership
- Hobbs Municipal Schools
 - HMS will allow Lea County Schools to send students to the CTE
- Considerations as we move toward increasing CTE.
 - Funding
 - o Are we funding CTE courses at a sustainable rate
 - Massachusetts give CTE Schools/courses 1.5 times the funding of "regular" schools.
 - Licensing
 - Should CTE instructors be required to have the same licensure? Comparing a Welding instructor with an English instructor.
 - Regional Sites
 - Encourage collaboration among neighboring districts to reduce costs.

Hobbs Municipal Schools School Year 2017-2018¹



School District Grade

District Enrollment: 9,974 Final Program Units: 16,608.0

District FTE: 973.0 Local Charter(s): 0 State Charter(s): 0

Gary Eidson, School Board President gary@jwsc.biz

T.J. Parks, Superintendent parksti@hobbsschools.net

Debbie Cooper, Director of Instruction

cooperd@hobbsschools.net

Kerri Gray, Director of Finance

grayk@hobbsschools.net

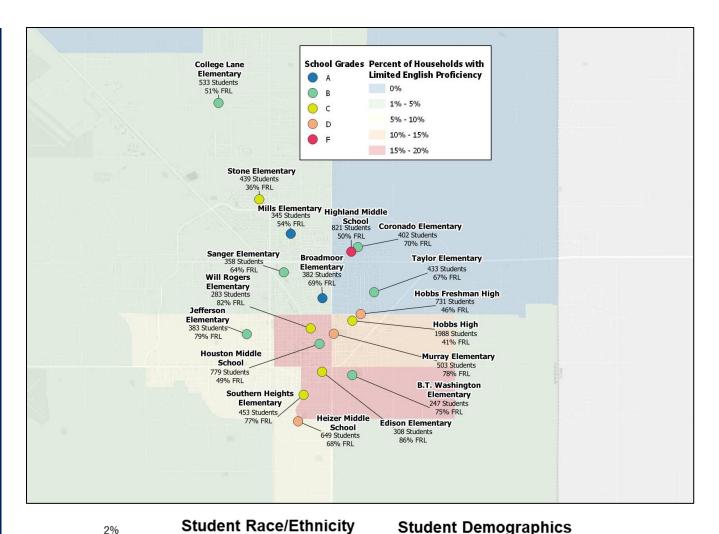
Gene Strickland, Director of Operations stricklandg@hobbsschools.net

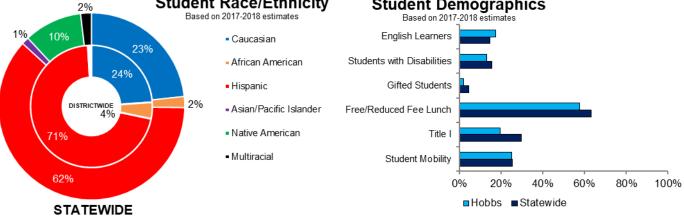
Date: June 20, 2019 Prepared by:

Sunny Liu, Senior Fiscal Analyst Clayton Lobaugh, Program Evaluator Jacob Rowberry, Program Evaluator John Anderson, Intern

1. Unless otherwise noted, all data is from the 2017-2018 school year.

Sources: PED, PSFA, CYFD, HSD, and LFC Files



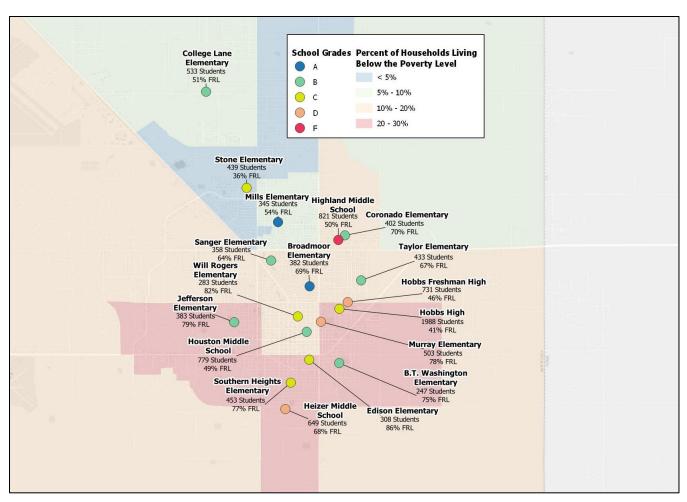


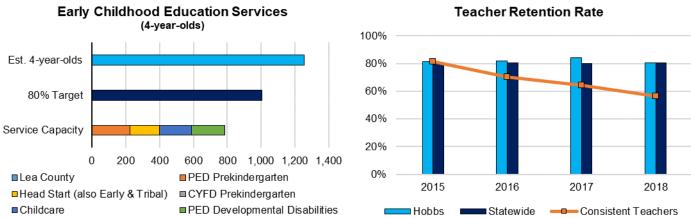
Clovis Municipal Schools

School Year 2017-20181

SCHOOL FTE	2017-2018
Teachers, 1-12	366.0
Teachers, SPED	61.0
Teachers, ECE	32.0
Teachers, PRE	1.0
Teachers, CTE	28.0
Teachers, Other	17.0
Teachers, Total	505.0
Instr/Health/Lib Asst.	165.5
Principals	25.9
Coordinator/Specialist	5.9
Lib/Media Specialist	3.0
Guidance	20.6
Registered Nurses	
Secretary	115.8
Support and Duty	7.0
Ancillary	25.6
SPED/Non-Instr. Asst.	
Bus/Crosswalk Asst.	0.3
Data Processing	2.0
Superintendents	1.0
Admin Assoc.	4.0
Admin Asst.	2.0
Business Manager	1.0
Warehouse Support	6.5
Custodial	74.0
Community Services	4.0
Other	4.0
Non-Teacher Personnel	468.0
All Personnel	973.0
Student-Teacher Ratio	18.9 to 1
Student-Non-Teacher Ratio	20.4 to 1

Sources: PED, PSFA, CYFD, HSD, and LFC Files





Hobbs Municipal Schools School Year 2017-2018¹

36%

Reading Proficiency Statewide: 39%

Prior year district proficiency: **35%** Prior year state proficiency: **37%**

17%

Math Proficiency

Statewide: 21%

Prior year district proficiency: **16%**Prior year state proficiency: **20%**

33%

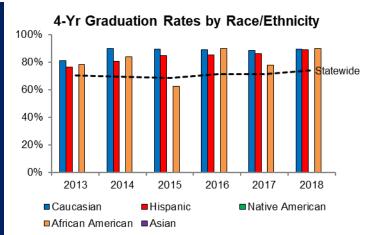
Science Proficiency Statewide: 38% Prior year district proficiency: 36% Prior year state proficiency: 40%

86%

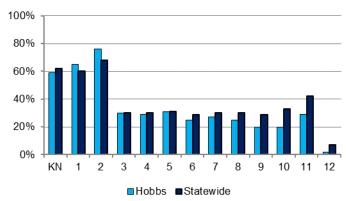
4-Year Graduation Rate

Statewide rate: **71%**Prior year district rate: **87%**Prior year state rate: **71%**

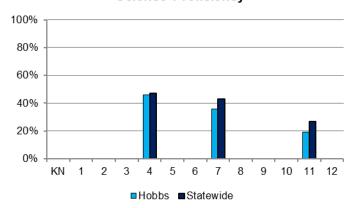
1. Unless otherwise noted, all data is from the 2017-2018 school year.
Sources: PED, PSFA, CYFD, HSD, and LFC Files



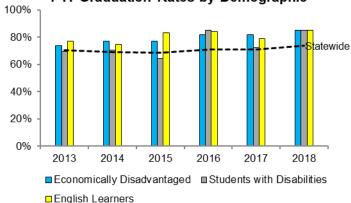




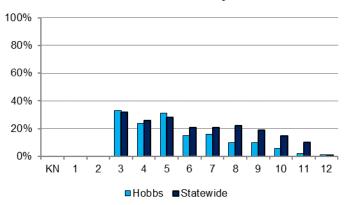
Science Proficiency



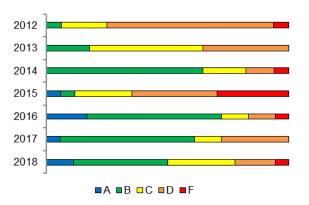
4-Yr Graduation Rates by Demographic



Math Proficiency



School Grade Distribution History



Hobbs Municipal Schools

SOURCES	2017-2018
State Equalization Guarantee	\$67,877,295
Other State Revenue	\$2,262
Local Revenue	\$987,994
Federal Revenue	\$58,032
Other Sources and Items	\$0
Operational Funds	\$68,925,582
Teacherage Funds	\$0
Pupil Transportation Funds	\$1,891,907
Instructional Material Funds	\$309,567
General Revenue	\$71,127,056
Special Revenue	\$12,577,786
Capital Project Funds	\$9,632,212
Debt Service Funds	\$9,437,001
TOTAL SOURCES	\$102,774,056

USES Instruction \$44,776,929 Support Services \$21,925,636 Non-instructional Services \$0 Capital Outlay \$0 **Operational Expenses** \$66,702,565 Teacherage Expenses \$0 Pupil Transportation Expenses \$1,891,704 Instructional Material Expenses \$75,580 **General Expenses** \$68,669,849 \$13,569,194 **Special Revenue Expenses Capital Project Expenses** \$7,468,805 **Debt Service Expenses** \$8,048,151

BEGINNING CASH BALANCES (6/30/17)

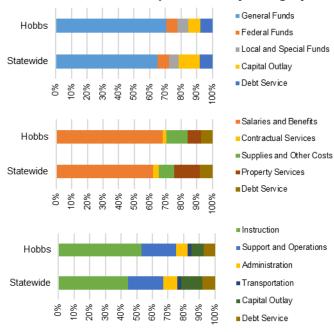
TOTAL USES

TOTAL CASH BALANCE	\$3,000,000
Restricted Cash	\$50,03
Unrestricted Cash	\$2,949,96

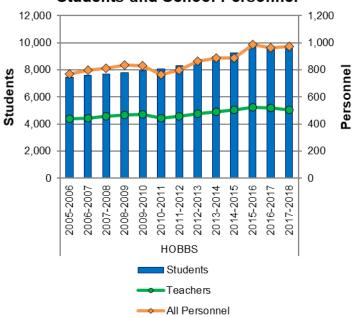
\$97,755,999

Sources: PED, PSFA, CYFD, HSD, and LFC Files

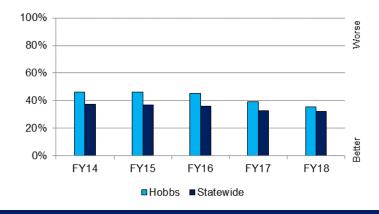
School District Expenditures by Category



Students and School Personnel



Facilities Condition Index



78.2%

Rating: Satisfactory

Facilities Maintenance Assessment Report (FMAR) Score

Statewide FMAR: 71.1%

Ranked School Needs	wNMCI	FCI
Jefferson ES	42.7%	60.2%
Coronado ES	41.3%	57.8%
Edison ES	39.5%	47.1%

Hobbs Land Valuation and Levies

2018 Initial Residential Valuation	\$445,963,913	Total Bond Capacity	\$94,967,069
2018 Initial Non-Residential Valuation	\$538,937,560	Bonds Outstanding on 12/31/18	\$50,940,000
2018 Initial Oil, Gas, and Copper Valuation	\$597,883,015	Total Indebtedness	54%
2018 Initial Total Valuation	\$1,582,784,488	Assessed Valuation Per MEM	\$161,081
Total Mills Outstanding	11.94	Current PSCOC Local Match Percentage	50%

Career Technical Education

The future is now

How can a CTE center in Hobbs benefit Lea

County Schools?

- Through the partnerships created, Hobbs Municipal Schools plan to cover the construction costs
- HMS will not take credit for other Lea County School's students
- Hobbs Schools will covers all operating costs
- An Advisory Council of Lea County Superintendents will serve as consultants to HMS Board of Education and the Partners.

Enrollment Options

- \$50 million Construction costs
- Lea County contribution \$5 million (10%)
- Max Enrollment- 700 students (this number could increase with programming options)
- Lea County Contribution 70 students

	# students = 70 X %	630	5	49	10	9	700
	% of total enrollment		7%	70%	14%	%6	このなった。 丁二十二十二十二十二十二十二十二十二十二十二十二十二十二十二十二十二十二十二十
	Enrollment	10,000	400	4,000	800	200	5,700 (w/out HMS)
THE POST	District	Hobbs	Tahum	Lovington	Eunice	Jal	Total

Planning Partners

- J.F Maddox Foundation (Dr. Bob Reid and Jennifer Grassham)
- City of Hobbs- (Mayor Cobb and Manny Gomez)
- Lea County Chair Rebecca Long, Gary Eidson, Manager Mike Gallagher)
- Permian Strategic Partnership (Jeremy Haken)
- New Mexico Junior College (Dr. Kelvin Sharp, Scotty Holloman)
- Hobbs Municipal Schools (TJ Parks, Gene Strickland)

Benefits to Lea County

- No Duplication of Services
- Together we can have a stronger voice
- Best use of Tax payers dollars
- Tatum, Lovington, Eunice and Jai will have opportunities to attend CTE without any additional costs
- Offer pathways that are aligned with NMJC
- Remove barriers, do what's best for all kids
- Provide opportunity for students to learn skills for jobs immediately after graduation or the ability to work when they attend college.

Community and Students meetings/surveys Career Pathways designated by Hobbs

- Energy
- Science Technology Engineering Math (STEM)
- Architecture and Construction
- Hospitality
- Information Technology
- Transportation
- Manufacturing

Social Determinants of Health

Population Health

