

## Status Report of LFC Review of Criminal Justice System in Bernalillo County

Jon Courtney, PhD: Program Evaluation Manager Travis McIntyre, PhD: Program Evaluator

Presentation to the Legislative Finance Committee January 15, 2018

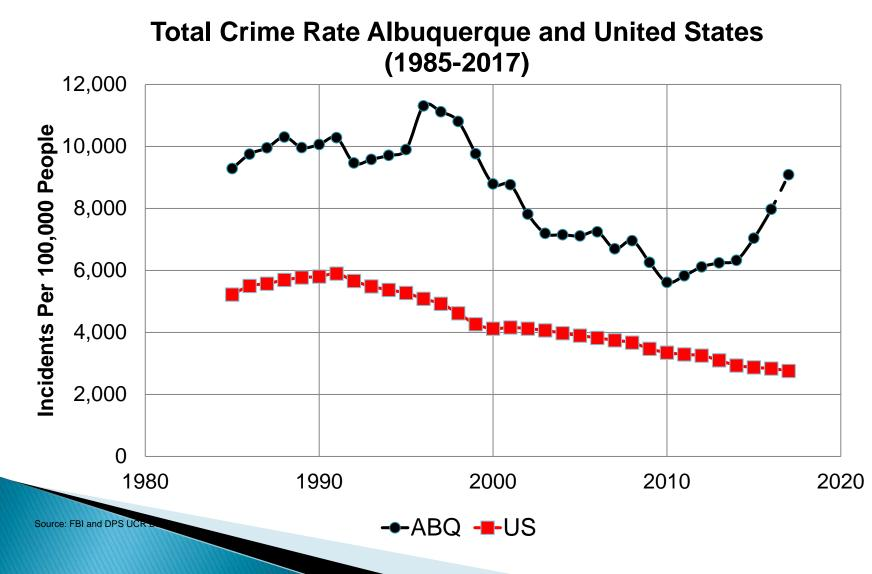
### Overview



NEW MEXICO LEGISLATIVE FINANCE COMMITTEE

- The LFC has a review of the crime increase in the Bernalillo County/Albuquerque area on the work plan
  - Target completion date is Spring 2018
  - Others have also been working on this issue (UNM, Bernalillo County, City of ABQ, Bloomberg Philanthropies, Virginia Tech, and others)
- Today's presentation will describe the current situation in the BernCo/ABQ area including:
  - Benchmarking crime with other cities in NM and nationally
  - Discussing key reforms that have happened and system function at key points
  - Discussing what works in deterring crime and reducing criminal behavior and next steps in the review

# Crime Rates in Albuquerque and the US (1985-2017)

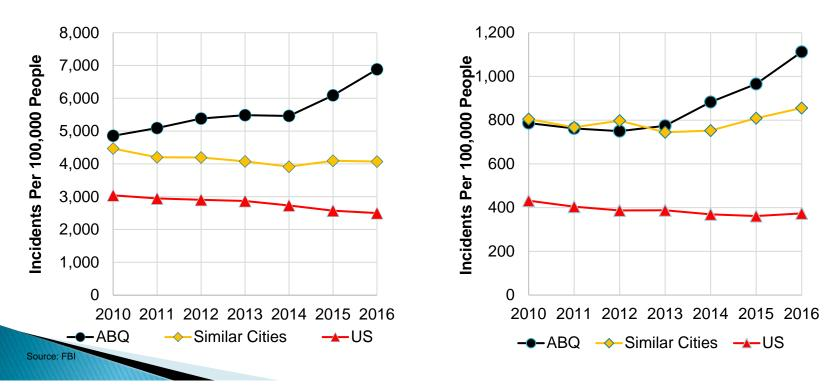


## Albuquerque has experienced a significant increase in crime since 2010

**Violent Crime Rate** 

- Property crime started increasing in 2010
- Violent crime started increasing in 2013

**Property Crime Rate** 



Note: Similar cities are defined as those with a population from 500,000 to 999,999

# A note about benchmarking and rankings...

#### From the FBI:

 Many entities—news media, tourism agencies, and other groups with an interest in crime in our Nation use figures from the Uniform Crime Reporting (UCR) Program to compile rankings of cities and counties. These rankings, however, are merely a quick choice made by the data user; they provide no insight into the many variables that mold the crime in a particular town, city, county, state, region, or other jurisdiction. Consequently, these rankings lead to simplistic and/or incomplete analyses that often create misleading perceptions adversely affecting cities and counties, along with their residents.

### Other areas in New Mexico

#### NM Cities With Highest Crime Rates Per 1,000\* (2016)

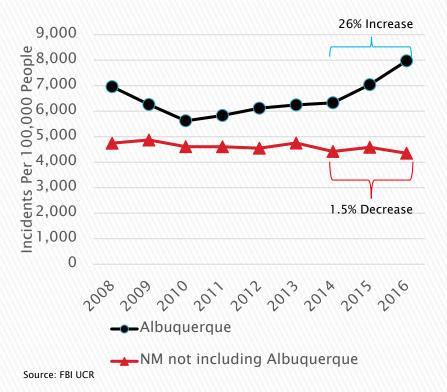
	Violent Crime	Property Crime	Total Crime	
City	Per 1,000	Per 1,000	Per 1,000	
Belen	17.1	75.3	92.5	
Taos	9.9	78.7	88.6	
Gallup	17.3	70.0	87.3	
Espanola	26.7	55.5	82.3	
Albuquerque	11.1	68.6	79.7	

#### Source: FBI UCR

\*Note: Crime per 1,000 is used here in place of crime per 1,000 in order to make crime rates of cities with populations under 1,000 more meaningful

#### Some areas of the state have <u>higher crime rates</u> than ABQ

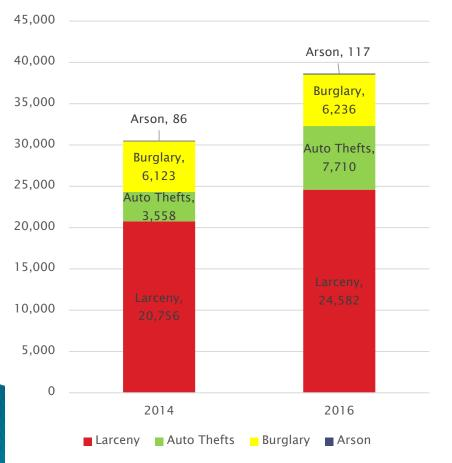
#### Total crime rate per 100,000



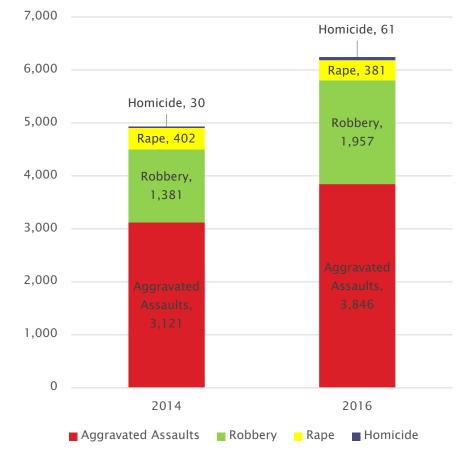
#### The ABQ crime rate is higher than average of other NM cities

## Changes in Reported Crime by Type in Albuquerque 2014-2016

#### Property Crime in Albuquerque (2014 and 2016)



#### Violent Crime in Albuquerque (2014 and 2016)



## Crime Trends 2014-2016

- When compared to crime trends in the 30 largest cities in the US, Albuquerque is ranked:
  - 1<sup>st</sup> in increases in all crime (26% increase)
  - 4<sup>th</sup> in increase in violent crime (26% increase)
  - 1<sup>st</sup> in increase for property crime (26% increase)
  - 1<sup>st</sup> in increase for murder (102% increase)
- On average over the same period, crime decreased in the 30 largest cities by 2.8%

Sources: FBI UCR, Brennen Center For Justice Note: This work was informed by the University of New Mexico Institute for Social Research

### Benchmarking crime types

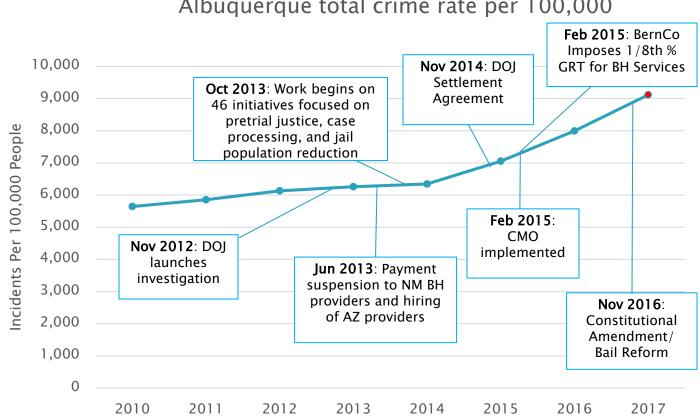
#### Albuquerque Crime Rate Rankings Among 30 Largest US Cities

	1996	2006	2014	2016
All Crime	5th	9th	3rd	1 st
Violent	12th	13th	7th	5th
Property	2nd	9th	2nd	1 st
Murder	14th	27th	22nd	14th
Motor Vehicle Theft	6th	10th	7th	2nd

Sources: FBI UCR, Brennen Center For Justice

Note: This work was informed by the University of New Mexico Institute for Social Research

#### Significant System Policies/Reforms



Albuquerque total crime rate per 100,000

Sources: City of ABQ, Bernalillo County, LFC, FBI

# Generally speaking, what works to deter crime?

- According to National Institute of Justice
  - The <u>swiftness</u> and <u>certainty</u> of being caught is a vastly more powerful deterrent than the punishment
  - Sending an individual convicted of a crime to prison isn't a very effective way to deter future crime
  - Police deter crime by increasing the perception that criminals will be caught and punished
  - Increasing the severity of punishment does little to deter crime
  - There is no proof that the death penalty deters criminals

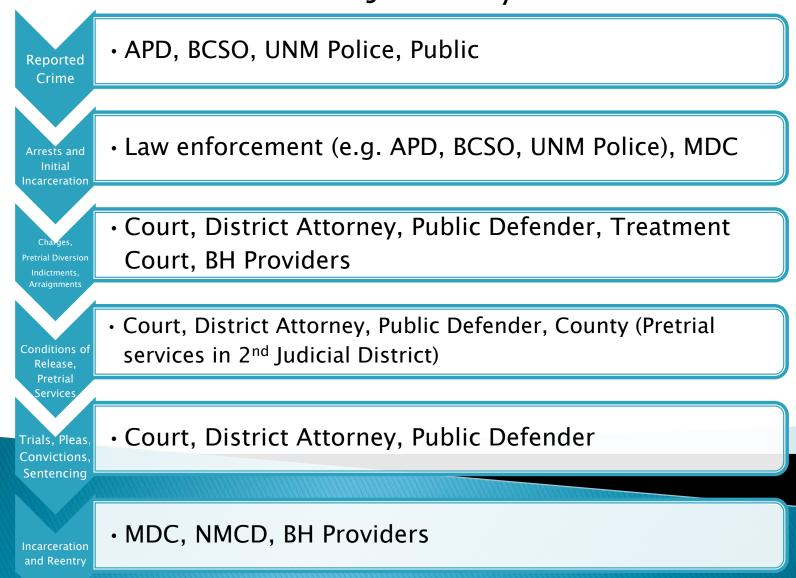
Source: NIJ Five Things About Deterrence

Note: Research indicates not all criminal acts can be influenced by deterrence. The most significant effects appear to be on minor crimes (Dolling, Entorf, Hermann, & Rupp (2009))

### More on what works...

- There is a significant amount of research on the impact of program and policies on crime avoidance, recidivism, and return on investment.
- LFC has been working with the Pew MacArthur Results First Initiative for 7 years to perform such analysis.
- LFC plans to incorporate these tools into the review.
- Resources:
  - Pew MacArthur Results First Clearinghouse: <u>http://www.pewtrusts.org/en/multimedia/data-visualizations/2015/results-first-clearinghouse-database</u>

#### <u>Oversimplified</u> Flow Chart of Criminal Justice System



CJ System Data: While reported crime has increased, number of people in the system has remained consistent or decreased

Arrests and Charges 50.000 50.000 45.000 45.000 40,000 40,000 35,000 35,000 30,000 30,000 25,000 25,000 20,000 20,000 15.000 15.000 10.000 10.000 5.000 5.000 0 0 2009 2009 2010 2011 2012 2013 2014 2015 2016 2017 2010 2011 2013 2014 

ABQ/Bernalillo Crime Rate

ABQ/Bernalillo Crime Rate Convictions/Incarceration

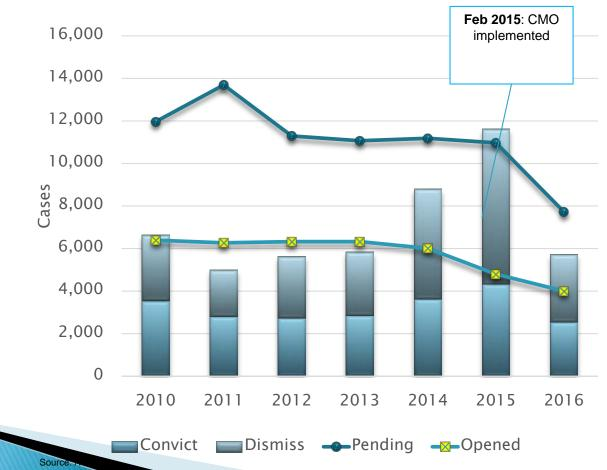
-We do not yet have any evidence that patterns in the CJ system are related to the ABQ crime rate -We <u>do not</u> yet know if rates (e.g. arrest rate, incarceration rate) are high or low

2016

2015

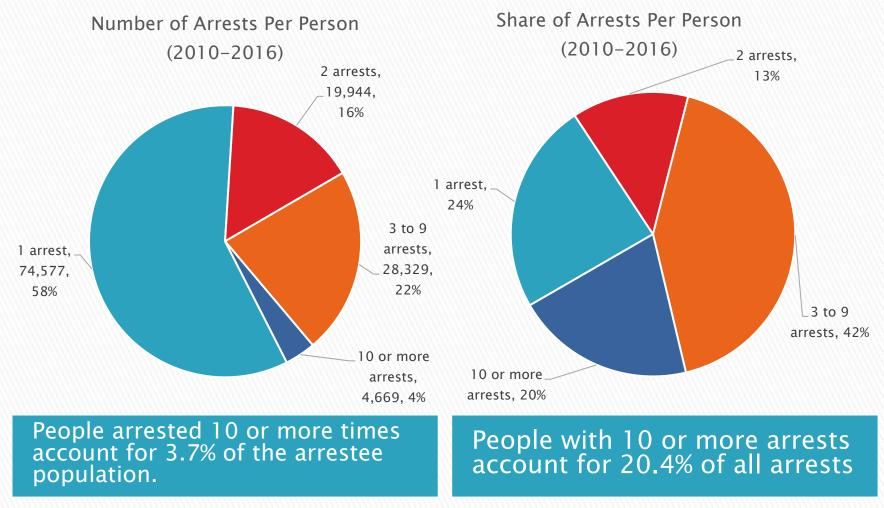
2017

## Case Management Order (CMO) implementation correlated with a spike in case dispositions



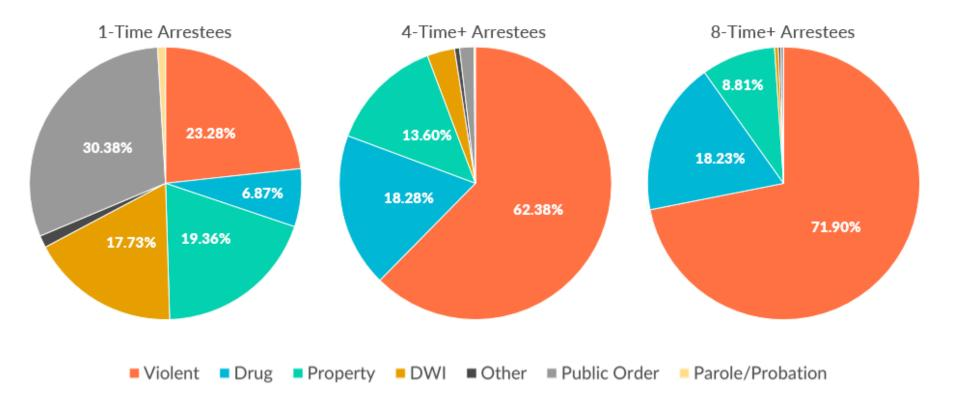
**Case Flow through Second District** 

# A small number of people are responsible for a large share of arrests



Source: Breaking the Crime Cycle: A Study on the Characteristics and Criminal Activity of Arrestees in Bernalillo County, Phase 1, UNM, City of ABQ, Virginia Tech

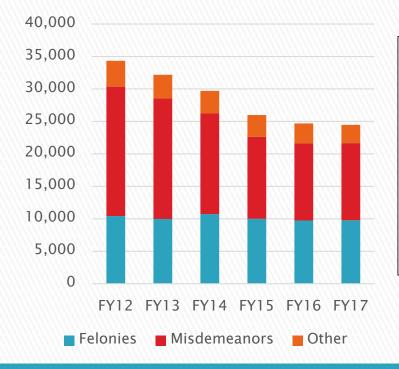
## A person with more arrests tends to also have arrests for violent offenses



Source: Breaking the Crime Cycle: A Study on the Characteristics and Criminal Activity of Arrestees in Bernalillo County, Phase 1, UNM, City of ABQ, Virginia Tech

## Jail Bookings and Population

Bookings By Highest Charge (FY12-FY17)



Other Initiatives may have also contributed to the decline in the jail population

Bookings for Felonies have remained somewhat consistent whereas bookings for misdemeanors have dropped in half

#### Sources: Bernalillo County, UNM, BCCJCC

MDC Population and Initiative Initiation by Month 3500 Probation Violation Hearings, Preliminary Hearings, Pop: 2,099 Pop: 2,309 ADA, Pop: 2,036 3000 CMO, Pop: 1,660 EPPs, Pop: 1,569 2500 Supreme Court Rules, Pop: 1,128 2000 PSA Begins, Pop: 1,202 1500 1000 Initiatives 500 Average Monthly Population (no CCP) - 1,950 McClendon Cap n 

# We will be looking at potential factors influencing crime

- Traditional factors including:
  - Economic conditions
  - Substance Abuse
  - Gang activity
- System related issues including:
  - Diversion and Treatment (mostly dealing with substance use)
  - Theory of "revolving door"
  - Police practices, arrests and rearrests
  - Benchmarking funding and staffing levels
  - Pretrial services/Court system
  - Sentencing and incarceration
  - Reentry from Jail and Prison

### Questions?

- LFC staff would like to acknowledge the assistance provided by the following agencies and organizations:
  - University of New Mexico Institute for Social Research
  - University of New Mexico Sentencing Commission
  - Administrative Office of the Courts
  - Albuquerque Police Department
  - 2<sup>nd</sup> Judicial District Court
  - 2<sup>nd</sup> Judicial District Attorney
  - Bernalillo County Metropolitan Court
  - Bernalillo County
  - City of Albuquerque
  - Department of Public Safety
  - Members of the Mental Health Response Advisory Committee (MHRAC)
  - Members of the Bernalillo County Criminal Justice Coordinating Council (BCCJCC)
  - Public Defender Department