

Community Fact Sheet

Date: September 20, 2023 Prepared By: Griego III

Community Fact Sheet

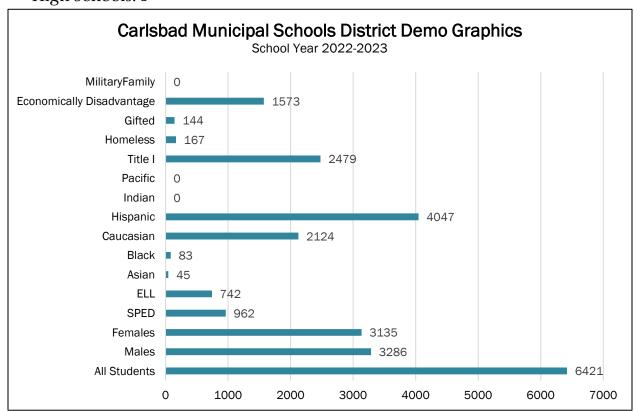
Carlsbad Municipal Schools

Superintendent: Gerry Washburn, Ed.D.

FY23 Enrollment: 6,421FY23 SEG: \$65.7 Million

• 2021 4-Year Graduation Rate: 67 percent

Elementary Schools: 5Middle Schools: 2High Schools: 3



^{*}Economically Disadvantage – those who participate in, or whose family participates in, economic assistance programs. This metric includes individual students who qualify for the Free/Reduce Price School Meals program.



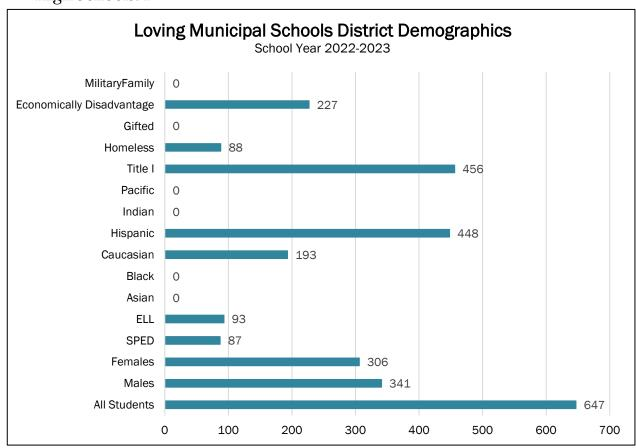
^{**}Title 1-eligible for Title 1 funding based on federal poverty census information

Loving Municipal Schools

Superintendent: Lee WhiteFY23 Enrollment: 647FY23 SEG: \$7.8 Million

• 2021 4-Year Graduation Rate: 62.1 percent

Elementary Schools: 1Middle Schools: 1High Schools: 1





^{*}Economically Disadvantage – those who participate in, or whose family participates in, economic assistance programs. This metric includes individual students who qualify for the Free/Reduce Price School Meals program.

^{**}Title 1-eligible for Title 1 funding based on federal poverty census information

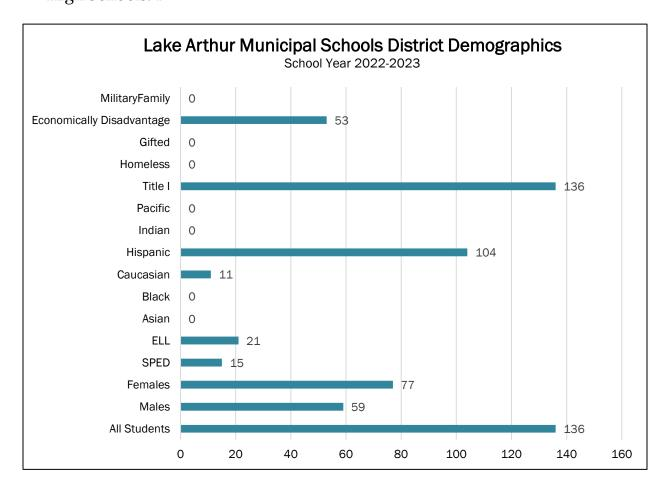
Lake Arthur Municipal Schools

Superintendent: Elisa Begueria

FY23 Enrollment: 136FY23 SEG: \$2.9 Million

• 2021 4-Year Graduation Rate: 87.8 percent

Elementary Schools: 1Middle Schools: 1High Schools: 1





^{*}Economically Disadvantage – those who participate in, or whose family participates in, economic assistance programs. This metric includes individual students who qualify for the Free/Reduce Price School Meals program.

^{**}Title 1-eligible for Title 1 funding based on federal poverty census information

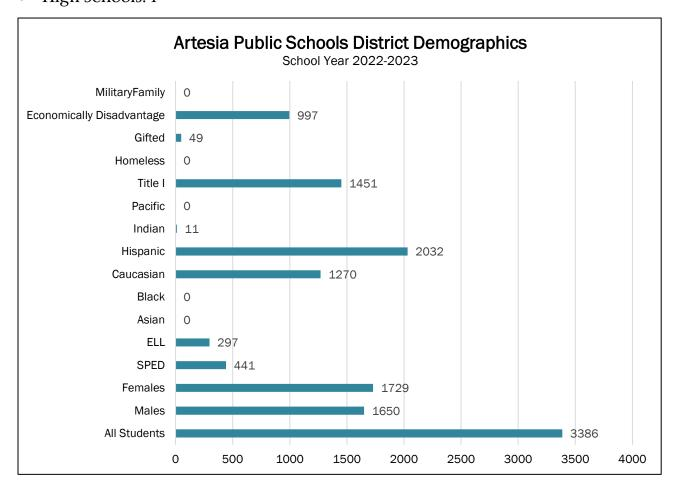
Artesia Public Schools

Superintendent: Darian Jaramillo

FY23 Enrollment: 3,386FY23 SEG: \$33.7 Million

• 2021 4-Year Graduation Rate: 78.8 percent

Elementary Schools: 6Middle Schools: 2High Schools: 1





^{*}Economically Disadvantage – those who participate in, or whose family participates in, economic assistance programs. This metric includes individual students who qualify for the Free/Reduce Price School Meals program.

^{**}Title 1-eligible for Title 1 funding based on federal poverty census information