

REGULATING PROPERTY INSURANCE IN NEW MEXICO

Reinsurance Perspective – Jake Clark

State of New Mexico Legislative Finance Committee Socorro, NM


July 15, 2024

A business of Marsh McLennan

Who We Are

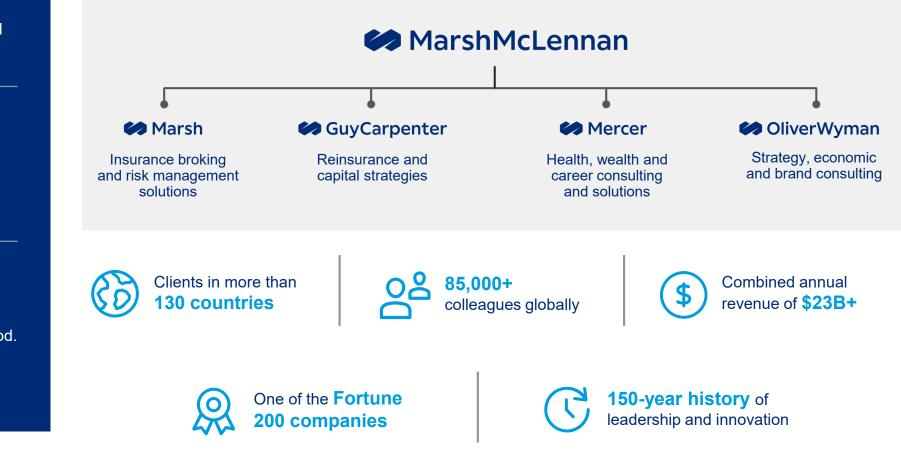
Ļ

Marsh McLennan at a Glance



Change is our work. For us, it's always about what comes next.

Today our clients have new and increasingly complex challenges, transcending institutional experience, business units, and competitive arenas. Our unique value comes from having the talent, the scope, and the scale to change what is possible.



GuyCarpenter

Mid-Year Reinsurance Market Landscape

A Market in Transition to the Benefit of Buyers

┻

Mid-year renewals reflected a transitioning reinsurance market meeting demand in a dynamic trading environment



USD +51B

Significant Insured Losses 1H 2024*

*preliminary loss estimate is expected to increase



While placements were completed with **adequate capacity**, individual risk factors heavily influenced outcomes.



Guy Carpenter US Property Catastrophe Rate-on-Line (ROL) Index increased by an estimated 1.2% year-on-year. A decrease from the index value on January 1, outcomes were impacted by decreased pricing at mid-year with stable retentions.



The total outstanding notional amount of cat bonds is at an all-time high of more than

USD 45.2B



Differentiation Key for Casualty

Differentiating client portfolios is key to achieving optimal reinsurance outcomes

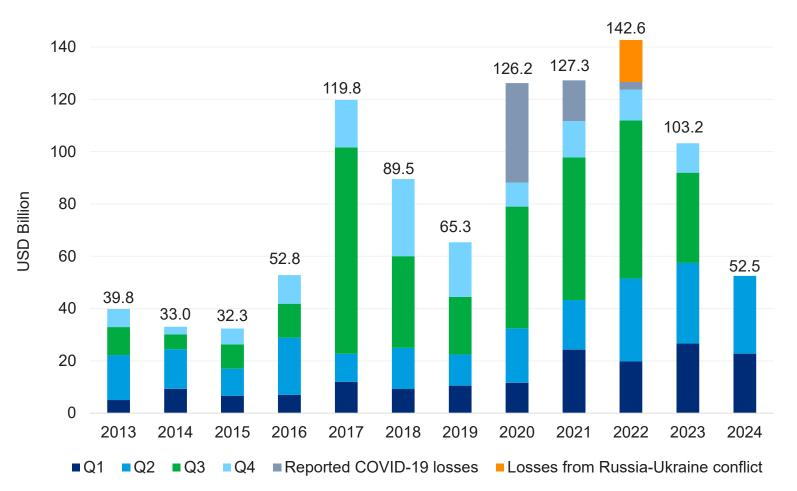
- Limits management Highlight judicious limit utilization over time
- **Portfolio composition** Showcase any shifts that drive reduced volatility
- Underwriting appetite changes

 Show the impact of shifts in risk selection on results
- Rate change achieved Emphasize compounded impact of positive rate change
- **Portfolio performance** Ensure clientspecific assumptions are used in reinsurer pricing

The Issues That Are Driving The Market

Global Catastrophic Losses Are A Key, but it goes beyond this

Significant Insured Losses 2013 to 1H 2024



*Significant Insured Losses (Est. losses> \$100M) - Not adjusted for inflation; Source: PCS, PERILS, Verisk, ICA, GC; Losses from Russia and Ukraine conflict , 2024 significant insured loss estimate is updated as of 07/05/2024. Losses are a primary driver

○ 5 > **\$100B** since 2017

•

•

- 2024 loss = \$52B, 14% > 5-yr inflation-adj avrg.
- Major & secondary perils involv ed

But there are Other Drivers:

- Regulatory Issues
- Economic Inflation
- **o Courts & Social Inflation**
- Cyclical Market Forces



Where Are Our Clients Seeking Help?

Analytics Translate Research to Outcomes



Detailed review of the scientific literature

Modify the catastrophe model to represent future risk

Extract appropriate climate model output

Key Characteristics of Our Adjustments



 \ll

678

Include Uncertainty Output from multiple climate models

Vendor Model Agnostic Applicable to Verisk, Moody's RMS, GCAT, and internal models

Flexible to Your View of Risk

Choice of time horizon and emission scenario or temperature increase and baseline

Climate Models

The future state of the atmosphere, ocean, and biosphere

Developed by research institutions and universities – Met Office, KNMI, IPSL

GC Adjustments

Climate change view of catastrophic risk

Catastrophe Models

Present-day financial risk from storms, floods, and wildfires

Developed by vendor modeling companies – Verisk, Moody's RMS, Corelogic, JBA, Katrisk

Serve A Broad Range Of Clients holding portfolio risk

Insurers, Reinsurers, Public Entities, & Governments



Increasing Weather Volatility From Climate Change Driven by Increasing Frequency and Severity of Events





Guy Carpenter Services & Solutions

- · State-of-the-art emerging risk modeling
- Alternative funding mechanisms (capital raising/investment)
- Risk transfer solutions, including parametric and ILS/cat bonds
- Economic capital modeling
- Captive Insurance Facilities



Residual Market Facilities & Public Entities

- Dedicated teams servicing Residual Market facilities in the US and abroad designed to provide insurance where the voluntary market is insufficient. (catastrophic perils our issues involving systemic risk typically at play)
- Public Entity & pooling clients servicing Educational Institutions & small to medium sized Municipalities.

Our experience provides us with a robust set of solutions that match risk with risk-capital



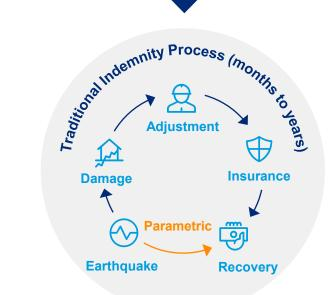
Today's Challenges Demand Innovation

New Approaches Are Required to Address The Challenges of the Day



What Are Parametric Solutions?

Parametric solutions pay a pre-established amount based on the occurrence of a physical event with certain characteristics obviating the need for a prolonged adjustment process. They can be structured as insurance, reinsurance, derivatives, catastrophe bonds, and other financial vehicles, depending on the regulatory environment.



Community Based Catastrophe Insurance

- 1. Risk assessment and risk management advising Analyze and quantify the nature and exposure of the risk, identifying protection gaps and vulnerabilities in communities to best design a risk management strategy
- 2. Risk transfer solution design Scope out and specify covered hazards, geography, and insurance beneficiaries to address the community's specific needs
- **3.** Solution implementation Transfer risk to the (re)insurance market to reduce the burden on public entities and allow for a swift response to help people and local economies boost back
- **4. Ongoing support –** Ensure available and accessible funds post-disaster, grow the solution impact by further incentivizing risk mitigation measures, and continually improve community-level risk

+ Benefits

Parametric solutions offer several benefits when compared to traditional indemnity

- 1. Speed of Payment Typically paying a few days or weeks after the event
- 2. **Transparency –** All the conditions for payment are detailed in the contract and based on publicly reported measurements
- **3. Versatility –** Payouts can be used freely to cover direct physical damages, business interruption, contingent damages, or any other source of financial disruption
- 4. Customization Coverage can be designed to guarantee certain payment levels for desired scenarios

GC and our colleagues across MMC provide advisory and analytics support as well as the structuring and implementation of innovative solutions to address the pressing, unique needs of public sector entities.



About Guy Carpenter

Guy Carpenter & Company, LLC is a leading global risk and reinsurance specialist with 3,500 professionals in over 60 offices around the world. Guy Carpenter delivers a powerful combination of broking expertise, trusted strategic advisory services and industry-leading analytics to help clients adapt to emerging opportunities and achieve profitable growth. Guy Carpenter is a business of Marsh McLennan (NYSE: MMC), the world's leading professional services firm in the areas of risk, strategy and people. The Company's more than 85,000 colleagues advise clients in 130 countries. With annual revenue of over \$20 billion, Marsh McLennan helps clients navigate an increasingly dynamic and complex environment through four market-leading businesses including Marsh, Mercer and Oliver Wyman. For more information, visit www.guycarp.com and follow us on LinkedIn and Twitter

Guy Carpenter & Company, LLC provides this report for general information only. The information contained herein is based on sources we believe reliable, but we do not guarantee its accuracy, and it should be understood to be general insurance/reinsurance information only. Guy Carpenter & Company, LLC makes no representations or warranties, express or implied. The information is not intended to be taken as advice with respect to any individual situation and cannot be relied upon as such. Statements concerning tax, accounting, legal or regulatory matters should be understood to be general observations based solely on our experience as reinsurance brokers and risk consultants, and may not be relied upon as tax, accounting, legal or regulatory advice, which we are not authorized to provide. All such matters should be reviewed with your own qualified advisors in these areas.

Readers are cautioned not to place undue reliance on any historical, current or forward-looking statements. Guy Carpenter & Company, LLC undertakes no obligation to update or revise publicly any historical, current or forward-looking statements, whether as a result of new information, research, future events or otherwise. The trademarks and service marks contained herein are the property of their respective owners.

Analytics Disclaimer

The data and analysis provided by Guy Carpenter herein or in connection herewith are provided "as is", without warranty of any kind whether express or implied. The analysis is based upon data provided by the company or obtained from external sources, the accuracy of which has not been independently verified by Guy Carpenter. Neither Guy Carpenter, its affiliates nor their officers, directors, agents, modellers, or subcontractors (collectively, "Providers") guarantee or warrant the correctness, completeness, currentness, merchantability, or fitness for a particular purpose of such data and analysis. The data and analysis is intended to be used solely for the purpose of the company internal evaluation and the company shall not disclose the analysis to any third party, except its reinsurers, auditors, rating agencies and regulators, without Guy Carpenter's prior written consent. In the event that the company discloses the data and analysis or any portion thereof, to any permissible third party, the company shall adopt the data and analysis as its own. In no event will any Provider be liable for loss of profits or any other indirect, special, incidental and/or consequential damage of any kind howsoever incurred or designated, arising from any use of the data and analysis provided herein or in connection herewith.

Statements or analysis concerning or incorporating tax, accounting or legal matters should be understood to be general observations or applications based solely on our experience as reinsurance brokers and risk consultants and may not be relied upon as tax, accounting or legal advice, which we are not authorised to provide. All such matters should be reviewed with the client's own qualified advisors in these areas.

This presentation (report, letter) is not intended to be a complete actuarial communication. Upon request, we can prepare one. We are available to respond to questions regarding our analysis.

There are many limitations on actuarial analyses, including uncertainty in the estimates and reliance on data. We will provide additional information regarding these limitations upon request.

As with any actuarial analysis, the results presented herein are subject to significant variability. While these estimates represent our best professional judgment, it is probable that the actual results will differ from those projected. The degree of such variability could be substantial and could be in either direction from our estimates.

The estimated cash flows may vary significantly from amounts actually collected, particularly in the event that a reinsurer is unwilling or unable to perform in accordance with the terms of the reinsurance contract. In performing this analysis, we relied on the company for estimates regarding the submission. We did not perform an independent review of these estimates.